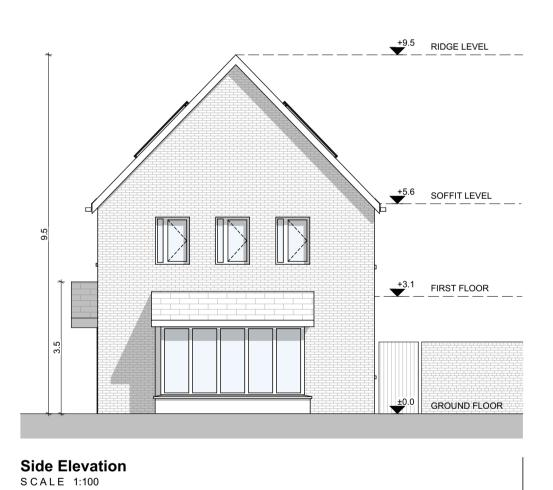
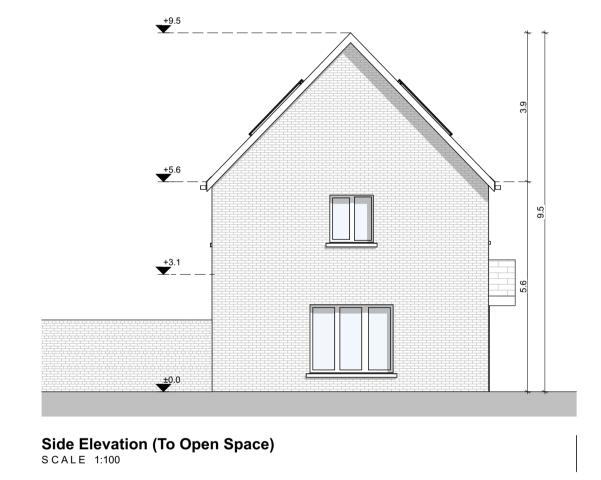
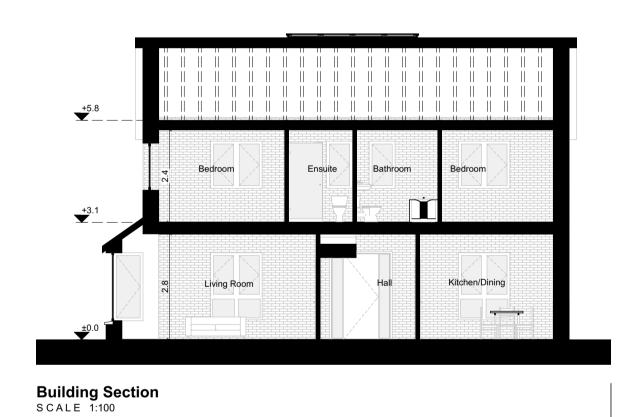


Roof Plan SCALE 1:100







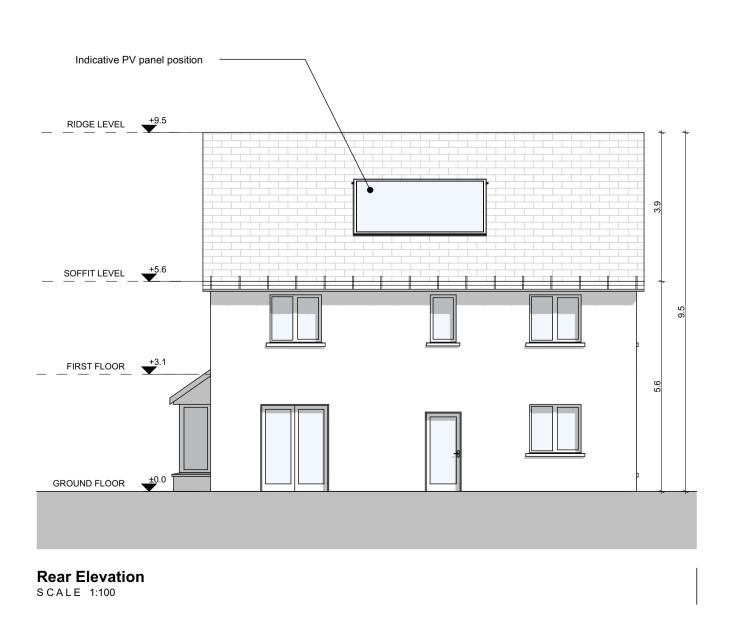
House Type - HH(M) - Gross Internal Area				
Area Type	Proposed Area	DoHPCLG Area Min.		
Ground Floor	67.75m ²			
First Floor	67.75 m ²			
Grand Total	135.5 m ²			

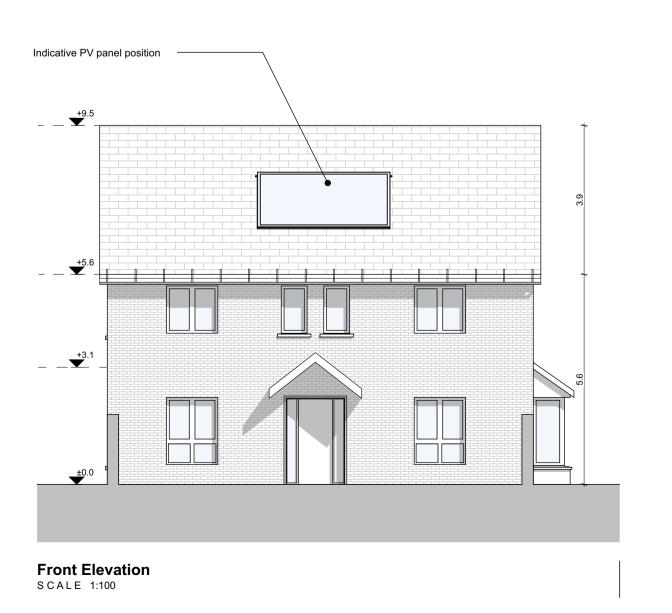
House Type - HH(M) - Space Provision & Room Sizes					
Area Type	Proposed Area	DoHPCLG Area Min.			
Aggregate Bedroom Area	43.8 m ²	43.0 m ²			
Aggregate Living Area	53.7 m ²	40.0 m ²			
Main Living Area	30.1 m ²	15.0 m ²			

House Type - HH(M) - Storage Provision				
Area Type	Proposed Area	DoHPCLG Area Min.		
Storage	7.1 m ²	6.0 m ²		

Refer to Site Plan for: - Finished floor levels to survey datum Orientation - Handing of type for each unit

Unit Number: 76, 82, 84





NOTES ON FINISHES: ROOF: TO BE FINISHED IN SLATE OR CONCRETE ROOF TILES IN SELECTED COLOUR OR SIMILAR APPROVED WALLS: SELECTED CLAY BRICKWORK WHERE INDICATED OTHERWISE SELECTED SELF-COLOURED RENDER JOINERY: ALL WINDOWS AND DOORS, FRAMES AND LEAFS TO BE ALUMINIUM POWDER COATED TO APPROVED COLOUR OR UPVC OR PAINTED TIMBER TO APPROVED COLOUR. OBSCURE GLAZING WHERE INDICATED TO SENSITIVE WINDOWS. RAINWATER GOODS: GUTTERS, DOWNPIPES AND FIXINGS TO BE uPVC OR ALUMINIUM POWDER COATED TO SELECTED COLOUR TO MATCH ROOF SLATES. PV PANELS: INDICATIVE PV PANEL POSITION, FINAL PV PANEL POSITION DEPENDS ON HOUSE ORIENTATION. THE PV PANELS INDICATED ARE A PROVISIONAL

OPTION TO SATISFY RENEWABLE ENERGY

PV PANELS MAY BE OMITTED IN FAVOUR OF ALTERNATIVE RENEWABLE ENERGY OPTIONS.

REQUIREMENTS OF BUILDING REGULATIONS PART L.

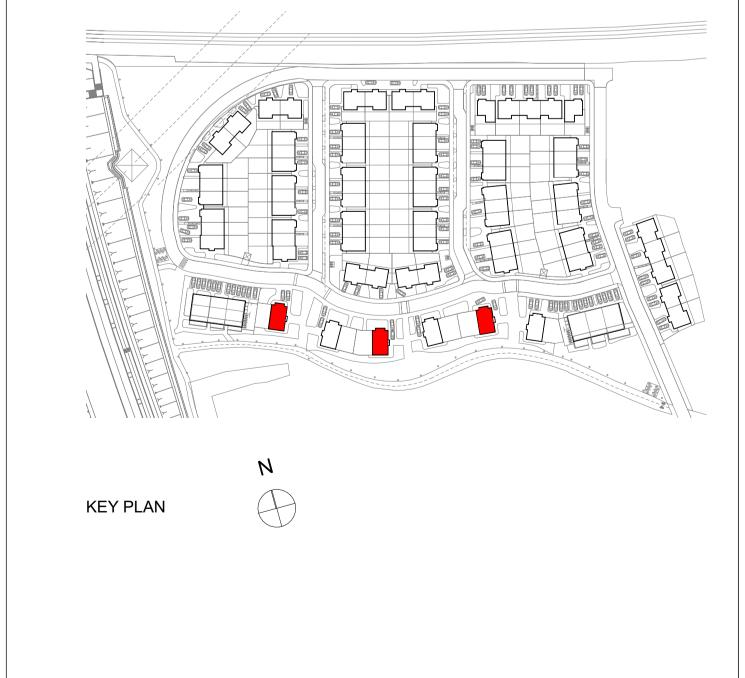
Do not scale from this drawing. Use figured dimensions only.

unless otherwise noted.

All errors and omissions to be reported to the Architect.

This drawing is to be read in conjunction with relevant consultant's drawings. All dimensions are in millimetres and all levels are in meters to match Datums

This drawing is for planning purposes only and not for construction. This drawing or design may not be reproduced without permission.



RIAI	Planning Application	DELPHI ARCHITECTURE + PLANNING	
DELPHI ARCHITECTS + PLANNERS I 13 SEAPOINT BUILDING, 44/45 CLONTARF ROAD, CLONTARF, DUBLIN 3 PH: 01 2447638 EMAIL: info@delphibuild.com WEB: www.delphibuild.com			

Scale: 1:100 Job No: D1408-04 Layout ID: HT12-Series: Planning
Date: 07/07/2022
Status: Planning Project: Barnhill

Drawing Name: House Type H-H(M) Plans, Section, Elevations